
0 - Book 2 cover	2
1 - sailing - rod stewart	3
2 - happy birthday	4
3 - i won't give up - jason mraz	5
4 - ukulele lady - arlo guthrie	6
5 - take me home country road - john denver - in C	7
6 - the rose - bette midler	
7 - puff the magic dragon - peter paul and mary	9
8 - leaving on a jet plane - peter paul and mary	10
9 - blowin' in the wind - bob dylan	11
10 - all i have to do is dream - everly brothers	12
11 - daydream believer - monkees	13
12 - hallelujah - leonard cohen	15
13 - glory of love - benny goodman	16
14 - goodnight sweetheart goodnight - spaniels	17
15 - mamma mia - abba	18
16 - make you feel my love-adele-in G	19
100-Chord Progression Exercise-sb1	20
100-Strum Patterns Exercise-sb1	21
GCEA chord chart	22

# Uke an be happy. Book 2



Sailing Rod Stewart



*Intro:* I am [G] sailing, I am [Em] sailing, Home a-[C]-gain cross the [G] sea,

I am [G] sailing, I am [Em] sailing, Home a-[C]-gain cross the [G] sea, I am [A] sailing stormy [Em] waters, To be [Am] near you, to be [G] free [D7]

> I am [G] flying, I am [Em] flying, Like a [C] bird cross the [G] sky, I am [A] flying, passing [Em] high clouds, To be [Am] with you, to be [G] free [D7]

Can you **[G]** hear me, can you **[Em]** hear me, Through the **[C]** dark night, far a-**[G]**-way, I am **[A]** dying, forever **[Em]** trying, To be **[Am]** with you, who can **[G]** say **[D7]** 

**Instrumental:** (4 strums each chord)

[C] [Em] [D] [Em] [C] [Em] [D] [D7]

Can you **[G]** hear me, can you **[Em]** hear me, through the **[C]** dark night, far a-**[G]**-way, I am **[A]** dying, forever **[Em]** trying, To be **[Am]** with you, who can **[G]** say **[D7]** 

We are **[G]** flying, I am **[Em]** flying, Like a **[C]** bird cross the **[G]** sky, We are **[A]** flying, passing **[Em]** high clouds, To be **[Am]** with you, to be **[G]** free **[D7]** 

> We are **[G]** sailing, we are **[Em]** sailing, Home a-**[C]**-gain, cross the **[G]** sea, We are **[A]** sailing stormy **[Em]** waters, To be **[Am]** near you, to be **[G]** free. **[D7]** Oh, Lord, to be **[Am]** near you, to be **[G]** free, **[D7]** Oh, my Lord, to be **[Am]** near you, to be **[G]** free **[G>]**

# Happy Birthday



- Happy [C]birthday to [G7]you
- Happy birthday to **[C]**you
- Happy [C7] birthday to dear [F] blankety blank
- Happy [C]birthday [G7]to [C]you





C-0-0-0-2-4-5--- 4-4-2-0-2

# [G] [G]

When I **[G]** look into **[F]** your **[C]** eyes It's like watching the **[F]** night **[C]** sky Or a beautiful **[F]** sun-**[C]** rise Well there's so much they **[G]** hold

> And **[G]** just like them **[F]** old **[C]** stars I see that you've **[F]** come so **[C]** far To be right where **[F]** you **[C]** are How old is your **[G]** soul

{HARMONY} I won't give [F] up on [C] us
Even if the [Am] skies get [G] rough
I'm giving you [F] all my [C] love
I'm still looking [G] up

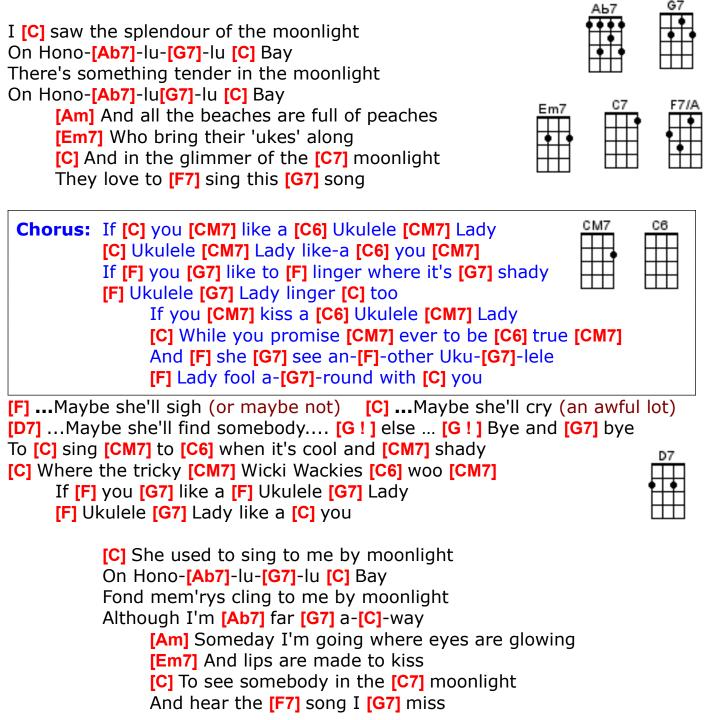
When **[G]** you're needing **[F]** your **[C]** space To do some **[F]** navi-**[C]** gating I'll be here **[F]** patiently **[C]** waiting To see what you **[G]** find

{HARMONY}	I won't give <b>[F]</b> up on <b>[C]</b> us
	Even if the [Am] skies get [G] rough
	I'm giving you [F] all my [C] love
	I'm still looking <b>[G]</b> up

{HARMONY}	[G] Cause even the [F] stars they [C] burn							
	Some even [Am] fall to the [G] earth							
	We've got a [F] lot to [C] learn							
	God knows we're [G] worth it							
	No I won't give [F] up							
	I won't give [C] up [C///] [C>]							



Intro: [Ab7] / / [G7] / / [C] / / / /



#### **Repeat Chorus**

[F] ...Maybe she'll sigh (or maybe not)
[C] ...Maybe she'll cry (an awful lot)
[D7] ...Maybe she'll find somebody....
[G!] else ... [G!] Bye and [G7] bye
To [C] sing [CM7] to [C6] when it's cool and [CM7] shady
[C] Where the tricky [CM7] Wicki Wackies [C6] woo [CM7]
If [F] you [G7] like a [F] Ukulele [G7] Lady,
[F] Ukulele [G7] lady like [C] me, like [G7] you, like [C] me,
like [G7] you, like [C] me, like [G7] you, like [C !] you [G7 !] [C !]



[C] Almost heaven, [Am] West Virginia, [G] Blue Ridge Mountains, [F] Shenandoah [C] River [C]

[C] Almost heaven, [Am] West Virginia, [G] Blue Ridge Mountains, [F] Shenandoah [C] River. [C] Life is old there, [Am] older than the trees, [G] Younger than the mountains, [F] growin' like a [C] breeze.

Country [C] roads, take me [G7] home, To the [Am] place I be-[F]-long: West Vir-[C]-ginia, mountain [G] momma, Take me [F] home, country [C] roads.

[C] All my mem'ries, [Am] gather 'round her, [G] Miner's lady, [F] stranger to blue [C] water. [C] Dark and dusty, [Am] painted on the sky, [G] Misty taste of moonshine, [F] teardrop in my [C] eye.

Country [C] roads, take me [G7] home, To the [Am] place I be-[F] long: West Vir-[C]-ginia, mountain [G] momma, Take me [F] home, country [C] roads.

[Am] I hear her [G] voice, in the [C] mornin' hours she calls me The [F] radio re [C] minds me of my [G] home far away. And [Am] drivin' down the [Bb] road, I get a [F] feelin' that I [C] should have been home [G] yesterday, yester-[G7]-day [G7!]

	E	ЗĿ	)	
		•		ŀ
•				

Country [C] roads, take me [G7] home, To the [Am] place I be-[F] long: West Vir-[C]-ginia, mountain [G] momma, Take me [F] home, country [C] roads.

Take me [G7] home, country [C] roads. Take me [G7] home, down country [C] roads. [C!]

# The Rose

## **Bette Midler**



**INTRO:** Some say **[C]** love, it is a **[G]** river, That **[F]** drowns the **[G]** tender **[C]** reed

Some say [C] love, it is a [G] river, That [F] drowns the [G] tender [C] reed Some say love, it is a [G] razor, That [F] leaves your [G] soul to [C] bleed Some say [Em] love it is a [Am] hunger, An [F] endless aching [G >] need I say [C] love it is a [G] flower And [F] you its [G] only [C] seed [C]

> It's the [C] heart afraid of [G] breaking That [F] never [G] learns to [C] dance It's the dream afraid of [G] waking That [F] never [G] takes a [C] chance It's the [Em] one, who won't be [Am] taken Who [F] cannot seem to [G >] give And the [C] {quieter} soul afraid of [G] dying [F] That never [G] learns to {louder} [C] live [C]

```
When the [C] night has been too [G] lonely
And the [F] road has [G] been too [C] long
And you feel that love is [G] only
For the [F] lucky [G] and the [C] strong
{quieter} Just re-[Em]-member in the [Am] winter
Far be-[F]-neath the bitter [G >] snow
Lies the [C >] {slower} seed that with the [G >] sun's love,
In the [F >] spring be-[G >]-comes the [C >] rose
```



Intro: [C] Puff, the magic [Em] dragon [F] lived by the [C] sea

[C] Puff, the magic [Em] dragon [F] lived by the [C] sea, and
[F] frolicked in the [C] autumn [Am] mist in a [D7] land called [G7] Ho-nah [C] Lee
[C] Little Jackie [Em] Paper [F] loved that rascal [C] Puff,
And [F] brought him strings and [C] sealing [Am] wax

and [D7] other [G7] fancy [C] stuff [G7] Oh!

[C] Puff, the magic [Em] dragon [F] lived by the [C] sea, and
[F] frolicked in the [C] autumn [Am] mist in a [D7] land called [G7] Ho-nah [C] Lee
[C] Puff, the magic [Em] dragon [F] lived by the [C] sea, and
[F] frolicked in the [C] autumn [Am] mist in a [D7] land called [G7] Ho-nah [C]Lee.

[C] Together they would [Em] travel on a [F] boat with billowed [C] sail
And [F] Jackie kept a [C] lookout [Am] perched on [D7] Puff's gigantic [G7] tail,
[C] Noble kings and [Em] princes would [F] bow whenever they [C] came,
[F] Pirate ships would [C] lower their [Am] flags when [D7] Puff roared [G7] out his [C] name [G7] Oh!

[C] Puff, the magic [Em] dragon [F] lived by the [C] sea, and
 [F] frolicked in the [C] autumn [Am] mist in a [D7] land called [G7] Ho-nah [C] Lee
 [C] Puff, the magic [Em] dragon [F] lived by the [C] sea, and

[F] frolicked in the [C] autumn [Am] mist in a [D7] land called [G7] Ho-nah [C]Lee.

A [C]dragon lives for-[Em]-ever but [F] not so little [C] boys
[F] Painted wings and [C] giant [Am] rings make [D7] way for other [G7] toys.
[C] One grey night it [Em] happened, Jackie [F] Paper came no [C] more
And [F] Puff that mighty [C] dragon, [Am] he [D7] ceased his [G7] fearless [C] roar.

His [C>] head was bent in [Em>] sorrow, [F>] green scales fell like [C>] rain, [F>] Puff no longer [C>] went to [Am>] play a-[D7>]-long the cherry [G7>] lane. With-[C>]-out his life-long [Em>] friend, [F>] Puff could not be [C>] brave, So [F>] Puff that mighty [C>] dragon,

[Am>] sadly [D7>] slipped in-[G7>]-to his [C>] cave [G7] Oh!

(softer) [C] Puff, the magic [Em] dragon [F] lived by the [C] sea, and
[F] frolicked in the [C] autumn [Am] mist in a [D7] land called [G7] Ho-nah [C] Lee
[C] Puff, the magic [Em] dragon [F] lived by the [C] sea
And [F] frolicked in the [C] autumn [Am] mist
in a [D7] land called [G7] Ho-nah [C] Lee [G7] Oh!

(louder) [C] Puff, the magic [Em] dragon [F] lived by the [C] sea, and
[F] frolicked in the [C] autumn [Am] mist in a [D7] land called Ho-nah [G7] Lee
[C] Puff, the magic [Em] dragon [F] lived by the [C] sea
(slowing) And [F] frolicked in the [C] autumn [Am] mist
in a [D7] land called [G7] Ho-nah [C] Lee [G7!] [C!]



Intro: [C] / / / [Dm] / / / [G7] / / / [G7] / / /

WOMEN All my [C] bags are packed, I'm [F] ready to go I'm [C] standing here, out-[F]-side your door I [C] hate to wake you [Dm] up and say good-[G7]-bye [G7] But the [C] dawn is breaking, its [F] early morn The [C] taxi's waiting, it's [F] blowing its horn Al-[C]-ready I'm so [Dm] lonesome I could [G7] cry [G7]

Chorus (ALL): So [C] kiss me and [F] smile for me
[C] Tell me that you'll [F] wait for me
[C] Hold me like you [Dm] never let me [G7] go [G7]
Cause I'm [C] leaving [F] on a jet plane
[C] Don't know when [F] I'll be back again
[C] Oh [Dm] babe I hate to [G7] go [G7]

MEN	There so [C] many times I've [F] let you down
	So [C] many times I've [F] played around
	I [C] tell you now, [Dm] they don't mean a [G7] thing.
	Every [C] place I go I [F] think of you
	Every [C] song I sing I [F] sing for you
	When [C] I come back I'll [Dm] wear your wedding [G7] ring

#### **Repeat Chorus**

ALL Well [C >] now the [C >] time has [F >] come to [F >] leave you
[C >] One more [C >] time ..... [F >] let me [F >] kiss you
Then [C >] close your [C >] eyes ....
[Dm >] I'll be [Dm >] on my [G7] way [G7]
[C >] Dream a-[C >]-bout the [F >] days to [F >] come
When [C >] I won't [C >] have to [F >] leave a-[F >]-lone
A-[C >]-bout the [C >] times [Dm >] I won't [Dm >] have to [G7] say [G7]

Chorus (ALL): So [C] kiss me and [F] smile for me	
[C] Tell me that you'll [F] wait for me	
[C] Hold me like you [Dm] never let me [G7] go [G7]	
Cause I'm [C] leaving [F] on a jet plane	
[C] Don't know when [F] I'll be back again	
[C] Leaving [F] on a jet plane	
[C] Don't know when [F] I'll be back again	
[C] Leaving [F] on a jet plane	
[C] Don't know when [F] I'll be back again	
[C] Oh [Dm] babe I hate to [G7] go, [G7] I hate to [C >] go	

Blowin' In the Wind Bob Dylan



**Intro:** The **[C]** answer, my **[D]** friend, is **[G]** blowin' in the **[C]** wind, The **[C]** answer is **[D]** blowin' in the **[G]** wind.

[G] How many [C] roads must a [D] man walk [G] down Before you [C] call him a [G] man?
[G] How many [C] seas must a [D] white dove [G] sail Before she [C] sleeps in the [D] sand?
[G] How many [C] times must the [D] cannon balls [G] fly Before they're [C] forever [G] banned?

> The **[C]** answer, my **[D]** friend, is **[G]** blowin' in the **[C]** wind, The **[C]** answer is **[D]** blowin' in the **[G]** wind.

[G] How many [C] years can a [D] mountain ex-[G]-ist
Before it is [C] washed to the [G] sea?
Yes, and [G] how many [C] years can some [D] people ex-[G]-ist
Before they're al-[C]-lowed to be [D] free?
[G] How many [C] times can a [D] man turn his [G] head,
And pretend he [C] just doesn't [G] see?

The **[C]** answer, my **[D]** friend, is **[G]** blowin' in the **[C]** wind, The **[C]** answer is **[D]** blowin' in the **[G]** wind.

Yes and [G] how many [C] times must a [D] man look [G] up Before he can [C] see the [G] sky? Yes, and [G] how many [C] ears must [D] one man [G] have Before he can [C] hear people [D] cry? [G] How many [C] deaths will it [D] take till he [G] knows That too many [C] people have [G] died?

> The **[C]** answer, my **[D]** friend, is **[G]** blowin' in the **[C]** wind, The **[C]** answer is **[D]** blowin' in the **[G]** wind. **[G!]**

All I Have to Do Is Dream Everly Brothers

Tempo 100



# Intro: play chords over

**[C]** Drea-ea-ea-ea-**[Am]**-eam, **[F]** dream, dream, **[G7]** dream **[C]**Drea-ea-ea-ea-**[Am]**-eam, **[F]** dream, dream, **[G7]** dream

[C] Drea-ea-ea-[Am]-eam, [F] dream, dream, [G7] dream
 [C] Drea-ea-ea-ea-[Am]-eam, [F] dream, dream, [G7] dream

When [C] I want [Am] you [F].....in my [G7] arms When [C] I want [Am] you [F] and all your [G7] charms When-[C]-ever I [Am] want you, ...[F] all I have to [G7] do is [C] Drea-ea-ea-ea-[Am]-eam, [F] dream, dream, [G7] dream

When [C] I feel [Am] blue[F]...in the [G7] nightAnd [C] I need [Am] you[F] .... to hold me [G7] tightWhen- [C]-ever I [Am] want you,....[F] All I have to [G7] do is [C] Dreee-[F]-eeee-[C]-eam [C7]

[F] I can make you mine, [Em] taste your lips of wine
[Dm] Anytime, [G7] night or [C] day [C7]
[F] Only trouble is, [Em] gee whiz
I'm [D!!!!] dreamin' my life a-[G]-way [G7]

I [C] need you [Am] so [F]....that I could [G7] die I [C] love you [Am] so [F] ....and that is [G7] why When-[C]-ever I [Am] want you, ... [F] all I have to [G7] do is [C] Drea-ea-ea-ea-[Am]-eam, [F] dream, dream, [G7] dream [C] Dreee-[F]-eeee-[C]-eam [C7]

[F] I can make you mine, [Em] taste your lips of wine
[Dm] Anytime, [G7] night or [C] day [C7]
[F] Only trouble is, [Em] gee whiz
I'm [D!!!!] dreamin' my life a-[G]-way [G7]

I [C] need you [Am] so [F] .... that I could [G7] die I [C] love you [Am] so [F] .... and that is [G7] why When-[C]-ever I [Am] want you, ...[F] all I have to [G7] do is [C] Drea-ea-ea-ea-[Am]-eam, [F] dream, dream, [G7] dream [C] Dreee- [F]-eeee-[C!!!]-eam

# Daydream Believer John Stewart



tempo 123

#### Intro: [G////] [Gsus4////] [G////] [D!]

[N.C.] Oh, I could [G] hide 'neath the [Am] wings
Of the [Bm] bluebird as she [C] sings
The [G] six o'clock a-[Em]larm would never [A7] ring [D7]
But it [G] rings and I [Am] rise
Wipe the [Bm] sleep out of my [C] eyes
My [G] shaving [Em] razor's [C] cold [D7] and it [G] stings

[C] Cheer up [D] sleepy [Bm] Jean
[C] Oh what [D] can it [Em] mean [C] to a
[G] Daydream be-[C]-liever and a

ever and a [III] [G] Home-[Em]-coming [A7] queen [D7]

You [G] once thought of [Am] me As a [Bm] white knight on his [C] steed [G] Now you know how [Em] happy I can [A7] be [D7] Oh, and our [G] good times start and [Am] end Without [Bm] dollar one to [C] spend But [G] how much, [Em] baby, [C] do we [D7] really [G] need

[C] Cheer up [D] sleepy [Bm] Jean
 [C] Oh what [D] can it [Em] mean [C] to a
 [G] Daydream be-[C]-liever and a [G] Home-[Em]-coming [A7] queen [D7]

Instrumental: Oh, I could [G] hide 'neath the [Am] wings Of the [Bm] bluebird as she [C] sings The [G] six o'clock a-[Em]-larm would never [A7] ring [D7] But it [G] rings and I [Am] rise Wipe the [Bm] sleep out of my [C] eyes My [G] shaving [Em] razor's [C] cold [D7] and it [G] stings

[C] Cheer up [D] sleepy [Bm] Jean
[C] Oh what [D] can it [Em] mean [C] to a
[G] Daydream be-[C]-liever and a
[G] Home-[Em]-coming [A7] queen [D7]

[C] Cheer up [D] sleepy [Bm] Jean
[C] Oh what [D] can it [Em] mean [C] to a
[G] Daydream be-[C]liever and a
[G] Home-[Em]-coming [A7]





E	n	1
		•
	•	

Daydream Believer John Stewart

tempo 123



# Hallelujah

SEA OF UKES

Fm

Intro: [C //] [Am //] [C //] [Am/ /]

Well I've [C] heard there was a [Am] secret chord That [C] David played and it [Am] pleased the Lord But [F] you don't really [G7] care for music [C] do you [G7] It [C] goes like this the [F] fourth the [G7] fifth The [Am] minor fall and the [F] major lift The [G7] baffled king com-[E7]-posing halle-[Am]-lujah

Halle-[F]-lujah, Halle-[Am]-lujah Halle-[F]-lujah, Halle-[C]-lu-[G]-u-u-u-[C]-jah [Am //] [C //] [Am //]

Your **[C]** faith was strong but you **[Am]** needed proof You **[C]** saw her bathing **[Am]** on the roof Her **[F]** beauty and the **[G7]** moonlight over-**[C]**-threw ya **[G7]** She **[C]** tied you to a **[F]** kitchen **[G7]** chair She **[Am]** broke your throne, and she **[F]** cut your hair And **[G7]** from your lips she **[E7]** drew the Halle-**[Am]**-lujah

Halle-[F]-lujah, Halle-[Am]-lujah Halle-[F]-lujah, Halle-[C]-lu-[G]-u-u-u-[C]-jah [Am / / ] [C / / ] [Am / / ]

Well [C] baby I've been [Am] here before I [C] know this room and I've [Am] walked this floor, I [F] used to live [G7] alone before I [C] knew ya [G7] I've [C] seen your flag on the [F] marble [G7] arch But [Am] love is not a [F] victory march It's a [G7] cold and it's a [E7] broken Halle-[Am]-lujah

Halle-[F]-lujah, Halle-[Am]-lujah Halle-[F]-lujah, Halle-[C]-lu-[G]-u-u-u-[C]-jah [Am / / ] [C / / ] [Am / / ]

I [C] did my best, but it [Am] wasn't much I [C] couldn't feel so I [Am] tried to touch I've [F] told the truth, I [G7] didn't come to [C] fool ya [G7] And [C] even though it [F] all went [G7] wrong I'll [Am] stand before the [F] Lord of Song With [G7] nothing on my [E7] tongue but Halle-[Am]-lujah

Halle-[F]-lujah, Halle-[Am]-lujah Halle-[F]-lujah, Halle-[C]-lu-[G]-u-u-u-[C]-jah [Am / / ] [Fm / / ] [C > ] The Glory of Love

Benny Goodman (William Hill) Tempo 100



**Intro:** [C] That's the story of, [G7] That's the Glory of [C////] Love [G7////]

You've got to [C] give a little, [G7] Take a little [C] and let your [C7] poor heart [F] break a [Fm] little [C] That's the story of, [G7] That's the Glory of [C ////] Love [G7 ////]



You've got to [C] laugh a little, [G7] Cry a little [C] Before the [C7] clouds roll [F] by a [Fm] little [C] That's the story of, [G7] That's the Glory of [C ////] Love [C7 ////]

As **[F]** long as there's the two of us\_\_\_\_\_ We've got the **[C]** world and **[G7]** all it's **[C]** charms. **[C7]** And **[F]** when the world is **[Fm]** through with us **[C ! ]** We've got each **[D7 ! ]** other's **[G7]** arms\_\_\_\_\_

You've got to [C] win a little, [G7] Lose a little [C] and always [C7] have the [F] blues a [Fm] little [C] That's the story of, [G7] That's the Glory of [C////] Love [C7////]

As **[F]** long as there's the two of us\_\_\_\_\_ We've got the **[C]** world and **[G7]** all it's **[C]** charms.**[C7]** And **[F]** when the world is **[Fm]** through with us **[C ! ]** We've got each **[D7 ! ]** other's **[G7]** arms\_\_\_\_\_

You've got to [C] win a little, [G7] Lose a little [C] and always [C7] have the [F] blues a [Fm] little [C] That's the story of, [G7] That's the Glory of [C ////] Love [G7 ////] [C] That's the story of, [G7] That's the Glory of [C ////] Love [C !] [G7 !] [C !]

#### The Spaniels **Goodnight Sweetheart Goodnight**

Tempo 100

### Intro (play chords over):

[C] I hate to [C7] leave you, I [F] really must [Fm] say Oh good-[C]night sweet-[G7]heart good-[C]night

[C] Goodnight sweet-[Am]heart well it's [Dm] time to [G7] go [C] Goodnight sweet-[Am]heart well it's [Dm] time to [G7] go [C] I hate to [C7] leave you, I [F] really must [Fm] say Oh good-[C]night sweet-[G7]heart good-[C]night

[C] Goodnight sweet-[Am]heart well it's [Dm] time to [G7] go [C] Goodnight sweet-[Am]heart well it's [Dm] time to [G7] go [C] I hate to [C7] leave you, I [F] really must [Fm] say Oh good-[C]night sweet-[G7]heart good-[C]night

Well [F] it's three o'[Fm]clock in the [C] morning [C7] [F] Baby I [Fm] just can't keep [C] right [C7] Oh I [F] hate to leave you [Fm] baby [C] Don't [Cmaj7] mean [A7] maybe Be-[D]cause I love you [G ! ! ! ! ] so [G7 ! ! ! ! ]

[C] Goodnight sweet-[Am]heart well it's [Dm] time to [G7] go [C] Goodnight sweet-[Am]heart well it's [Dm] time to [G7] go [C] I hate to [C7] leave you, I [F] really must [Fm] say Oh good-[C]night sweet-[G7]heart good-[C]night

[F] Mother [Fm] oh and your [C] father [C7] Won't [F] like it if I [Fm] stay here too [C] long [C7] One [F] kiss in the [Fm] dark And [C] I'll [Cmaj7] be [A7] going You [D] know I hate to [G !!!!] go [G7 !!!!]

[C] Goodnight sweet-[Am]heart well it's [Dm] time to [G7] go [C] Goodnight sweet-[Am]heart well it's [Dm] time to [G7] go [C] I hate to [C7] leave you but I [F] really must [Fm] say Oh good-[C]night sweet-[G7]heart good-[C]night [C !]







Mamma Mia Abba

Tempo 130



Intro: [C] //// [C+] //// [C] //// [C+] ////

[C] I've been [G] cheated by [C] you since I [G] don't know [F ////] when [F ////]
[C] So I [G] made up my [C] mind, it must [G] come to an [F ////] end [F ////]
[C] Look at me now, [C+] will I ever learn?
[C] I don't know how [C+] but I suddenly [F] lose control
There's a fire with [G7] in my soul
[F!] Just [C!] one [G] look and I can hear a bell ring
[F!] One [C!] more [G] look and I forget everything, o-o-o-oh

[C] Mamma mia, here I go again	ВЬ
[Bb!] My [F] my, how can I re-[C]-sist you	
[C] Mamma mia, does it show again?	
[Bb!] My [F] my, just how much I've [C] missed you	
Yes, I've been [G] brokenhearted	
[Am] Blue since the [Em] day we parted	
[Bb!] Why, [F!] why [Dm] did I ever [G7] let you go?	
[C] Mamma mia, [Am] now I really know,	
[Bb!] My [F!] my, [Dm] I could never [G7] let you go.	
[C] //// [C+] //// [C]//// [C+]////	

[C] I've been [G] angry and [C] sad about the [G] things that you [F //// ] do [F //// ]
[C] I can't [G] count all the [C] times that I've [G] told you we're [F //// ] through [F //// ]
[C] And when you go, [C+] when you slam the door
[C] I think you know [C+] that you won't be a-[F]-way too long You know that I'm [G7] not that strong.
[F!] Just [C!] one [G] look and I can hear a bell ring
[F!] One [C!] more [G] look and I forget everything, o-o-o-oh

[C] Mamma mia, here I go again
[Bb!] My [F] my, how can I re-[C]-sist you
[C] Mamma mia, does it show again?
[Bb!] My [F] my, just how much I've [C] missed you
Yes, I've been [G] brokenhearted
[Am] Blue since the [Em] day we parted
[Bb!] Why, [F!] why [Dm] did I ever [G7] let you go?
[C] Mamma mia, [Am] even if I say
[Bb!] Bye [F!] Bye, [Dm] leave me now or [G7] never
[C] Mamma mia, [Am] it's a game we play
[Bb!] Bye [F!] Bye, [Dm] doesn't mean for-[G7]-ever

## [C] //// [C+] //// [C] //// [C+] //// [C>]

Make You Feel My Love

Adele (Bob Dylan) key of G

**Intro:** [G] When the rain is blowin' [D] in your face [F] And the whole world is [C] on your case [Cm] I could offer you a [G] warm embrace [A7] To make <u>you</u> [D7] feel my [G] love.

[G] When the rain is blowin' [D] in your face
[F] And the whole world is [C] on your case
[Cm] I could offer you a [G] warm embrace
[A7] To make you [D7] feel my [G] love.

[G] When-the-evening shadows and the [D] stars appear
[F] And there is no one there to [C] dry your tears
[Cm] I could hold you for a [G] million years
[A7] To make you [D7] feel my [G] love.

[C] I know you haven't made your [G] mind up yet
[B7] But I would never do you [G] wrong
[C] I've known it from the moment [G] that we met
No [A7] doubt in my mind where you be-[D7]-long.

[G] I'd go hungry, I'd go [D] black and blue
[F] I'd go crawlin' down the [C] avenue
[Cm] No, there's nothin' that I [G] wouldn't do
[A7] To make you [D7] feel my [G] love.

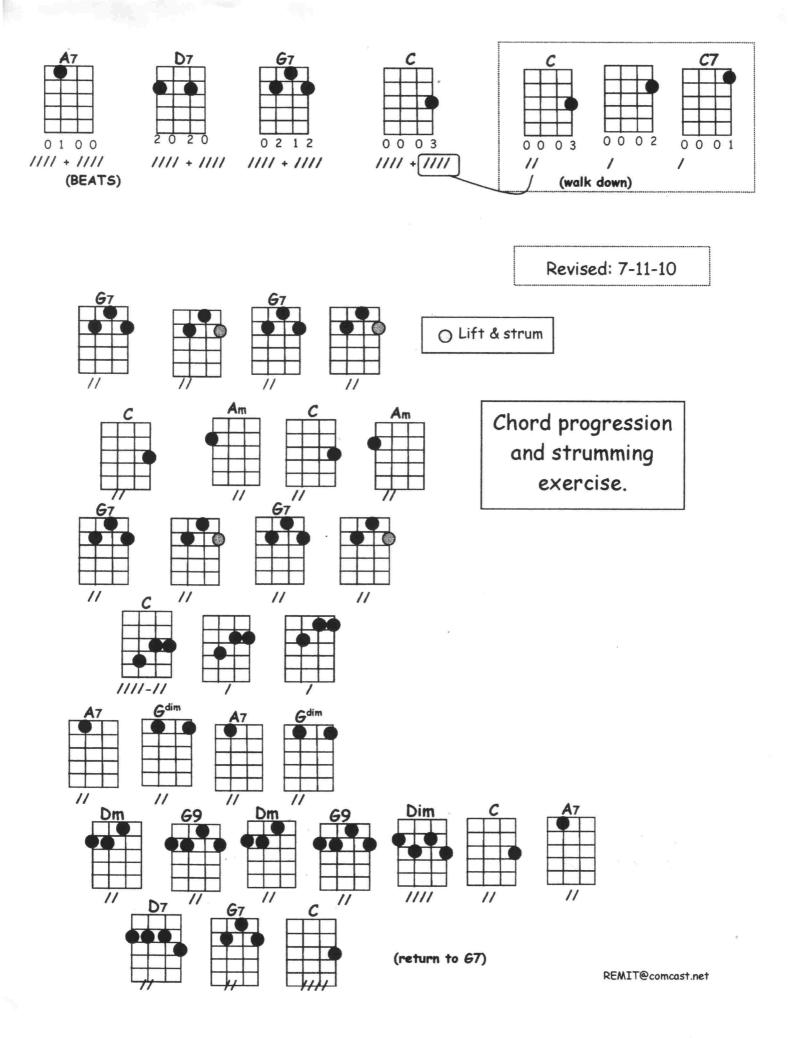
[C] Storms are raging on the [G] rollin' sea
[B7] And on the highway of re-[G]-grets
[C] The winds of change are blowing [G] wild and free
[A7] You ain't seen nothin' like me [D7] yet.

[G] I-could-make-you happy, make your [D] dreams come true
[F] Nothing that I [C] wouldn't do
[Cm] Go to the ends of the [G] Earth for you
[A7] To make you [D7] feel my [G] love
[A7] To make you [D7] feel my [G] love
[A7] To make you [D7] feel my [G] love



B7	B7
$\square$	<b>₩</b>
• 1 1	





#### **Ukulele Strum Patterns**

1. All downbeats – Single strum								
1     2     3     4     1     2     3     4     1     2     3       D     D     D     D     D     D     D     D     D     D     D	4 D							
	U							
2.Downbeats and upbeats – Double strum 1 + 2 + 3 + 4 + 1 + 2 + 3 + 4 + 1 + 2 + 3 + 4 + 1 + 2 + 3 + 4 + 1 + 2 + 3 +	4 +							
I         I <thi< th=""> <thi< th=""> <thi< th=""> <thi< th=""></thi<></thi<></thi<></thi<>	DU							
3. One measure downbeats, one measure up and downbeats								
1       2       3       4       1       +       2       +       3       +       4       +       1       2       3       4       1       +       2       +       3       +         D       D       D       D       U       D	4 + D U							
	DU							
4.Split the measure 1 2 3 + 4 + 1 2 3 + 4 + 1 2 3 + 4 + 1 2 3 + 4 + 1 2 3 + 4 + 1 2 3 +	4 1.							
1       2       3       +       4       +       1       2       3       +       4       +       1       2       3       +         D       D       D       U       D       D       U       D	4 + D U							
5. Emphasize the 1 downbeat								
1 2 + 3 + 4 + 1 2 + 3 + 4 + 1 2 + 3 + 4 + 1 2 + 3 + 4 + 1 2 + 3 + 4 + 1 2 + 3 +	4 +							
D       d       u       d       u       d       u       d       u       D       d       u       d	d u							
6. Emphasize the 2 downbeat								
1       +       2       3       +       4       +       1       +       2       3       +       4       +       1       +       2       3       +       4       +       1       +       2       3       +       4       +       1       +       2       3       +       4       +       1       +       2       3       +       4       +       1       +       2       3       +       4       +       1       +       2       3       +       4       +       1       +       2       3       +       4       +       1       +       2       3       +       4       +       1       +       2       3       +       4       +       1       +       2       3       +       4       +       1       +       2       3       +       4       +       1       +       2       3       +       4       +       1       +       2       3       +       4       +       1       +       2       3       +       4       +       1       +       2       3       +       4       1	4 + d u							
7. Latin strum								
	4 +							
1       2       +       +       4       +       1       2       +       +       4       +       1       2       +       +       4       +       1       2       +       +       4       +       1       2       +       +       4       +       1       2       +       +       4       +       1       2       +       +       4       +       1       2       +       +       4       +       1       2       +       +       4       +       1       2       +       +       4       +       1       2       +       +       4       +       1       2       +       +       4       +       1       2       +       +       4       +       1       2       +       +       4       +       1       2       +       +       4       +       1       0	d u							
8. Variation on #7 – syncopated strum								
1       2       +       +       4       1       2       +       +       4       1       2       +       +       4       1       2       +	4 d							
	<u>u</u>							
9. Another variation on #7 1 + 2 + + 4 + 1 + 2 + + 4 + 1 + 2 + + 4 + 1 + 2 + + 4 + 1 + 2 + + + 4 + 1 + 2 + + + + + + + + + + + + + + + +	4 +							
D         u         d         u         D         u         d         u         d         u         d         u         d         u         u         d         u         u         d         u         u         d         u         u         d         u         u         u         d         u         u         u         d         u         u         u         d         u	d u							
10. Country strum								
1     2     +     3     4     +     1     2     +     3     4     +     1     2     +     3	4 +							
D D U D D U D D U D D U D D U D U D U D	DU							
11. Offbeat single strum								
+         +	+ U							
12. Offbeat single strum - variation								
1 + + + + + + + + + + + + + + + + + + +	+							
	U							
13. Bo Diddley strum – 2 measures								
1 + 3 4 2 3 1 + 3 4 2 3								
14. Brazillian strum – 2 measures								
1       2       3       +       +       +       3       4       1       2       3       +       +       +       3         D       D       D       U       U       U       D       D       D       D       U       U       U       D	4 D							
16. Make your own.								

### The Ukulele Orchestra of Great Britain GCEA tuning

A	maj • •		<b>7</b> ● ↓ ↓	9 ● ●	maj7	m ●∰	m6 ● ●	m7	m9 ● ■	sus2	sus4	+ •	dim • •
A# / Bb	• • •	• •	• • • •		• •	• • •	• •	••••	•••	• • • •	•••	•••	<b>•</b> •
В	•••	•	• • •	• • • •	•	••••	••••	••••	••	•	••	••	
с			•	• • •	•	•••	••	••••				•	• • •
C# / Db	•••	••••	• • • 	• • •	• • • 		• • •	•• •••	• ••	• •_••	•• 	• • • • • • • • • • • • • • • • • • •	• •
D	•••	•••	•••	• • •	•••	••	• • •	••		••		•••	• • • •
D# / Eb	••	••••	•••	<b>•••</b>	•••	•• ••				••	••	<b>••</b>	• • • •
E	•••	••	•	••••	•		•••			•••		•	•••
F	• • •	•• ••	• •	• <b>•</b> •••		•• 		• • • • • • • • • • • • • • • • • • •			•	• •	• • • • • •
F# / Gb		••••	•	••••		• • •		•••	•• ••	••	•		•••
G	••	•••	• •	• • •	•••	•••	•	• •	••• •••	•		••	•••
G# / Ab				•••	•				•••	• <b>···</b> •	•		